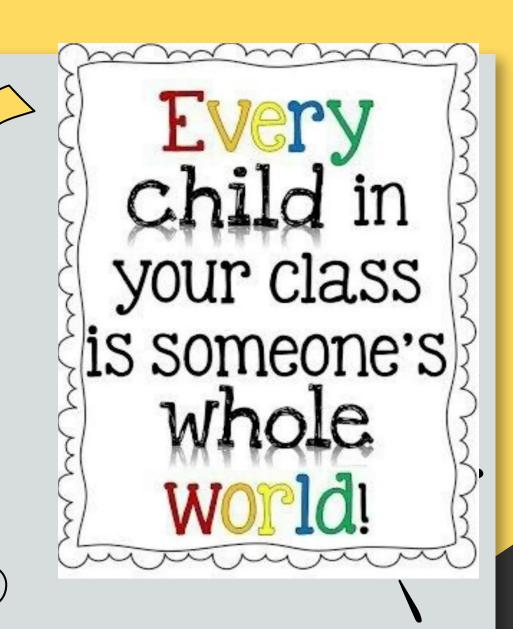




## How Lakeside Union School District Provides A Safe Learning Environment for our Students







### 1.School Environment

This section discusses the schools and how they are fenced, and doors are locked for security.

### 2. Safety Plans

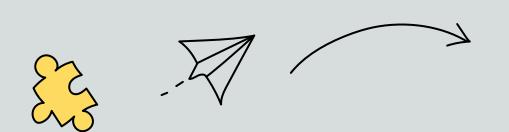
This section discusses school safety plans.

#### 4. How Parents Can Help

This section discusses how parents can partner with the schools to keep their children safe.

## **3. Community Collaboration**

This section discusses the community organizations and their involvement in our safety plans.









# School Physical Environment

**Balancing Safety with Aesthetics!** 











# **New Fencing**





desmania.com









## **Lock Bloks**







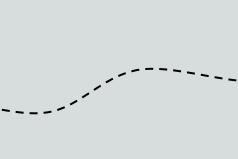


Each year the sites must update their Comprehensive School Safety Plans.













## **Steps Taken to Promote Safety**

- 1. Annual FIT Survey of each school site
- 2. Enhanced gating at the front of the school sites
- 3. Limiting access
- 4. Annual update of School Safety Plans
- 5. Active Shooter Training for Staff
- 6. Comprehensive Planning Through Environmental Design
- 7. Regular Drills for student practice
- 8. Strong Relationship with Law Enforcement
- 9. Navigate Prepared App





Two Community Meetings with the Lakeside Sheriff's substation. One held here at the District Office and One held at the Lakeside Community Center.







# **How Can Parents Help?**

- 1. Please sign in when visiting schools
- 2. If you see something unusual, please say something
- 3. Understand that the measures we are taking are to promote the safety of your children
- 4. If there is an event at your child's school, please stay off the roads. Unnecessary traffic could impede safety personnel.

